

Office of Safety and Operations Research and Development



Integrated Highway Prototype Using Cooperative Driving Automation (CDA)

Connectivity helps automated vehicles safely merge and then harmonize across a traffic stream. The Federal Highway Administration's (FHWA's) integrated highway prototype used up to five SAE International[®] Level 2+ vehicles⁽¹⁾ on a closed track to perform platooning, cooperative merge, and speed harmonization maneuvers. The research team then analyzed the potential benefits of applying CDA to highways. Additionally, vehicles from a university partner helped demonstrate the viability of these maneuvers across diverse vehicle platforms, which will be key to successful operation of cooperative vehicle applications in the future.

BENEFITS TO TRANSPORTATION

IMPROVED SAFETY



Minimal disturbances to the traffic flow and increased confidence in merge locations may lead to safer roads for road users.

REDUCED CONGESTION



Initial traffic studies conducted via simulation suggest that this approach may lead to an increase in throughput by **up to 28 percent overall and up**

to 80 percent in the bottleneck area and to a reduction in travel times up to 35 percent.

IMPROVED EFFICIENCY

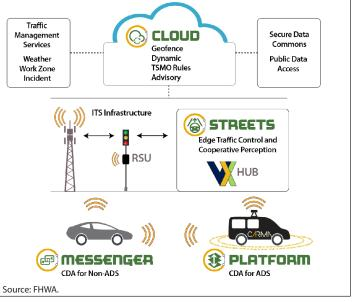


With a reduction in speed oscillation and stop-and-go traffic, the same simulation traffic studies reveal that fuel efficiency, energy efficiency, and CO₂ emissions can see

improvements by up to 50 percent in bottleneck areas.

USE CASE ARCHITECTURE

Figure 1 shows how vehicles communicated equipped with CARMA Platform^{SM(2)} which enables them to platoon and merge cooperatively. A Vehicle-to-Everything (V2X) Hub⁽³⁾ served as the roadside interface between the infrastructure and the vehicles. CARMA Cloud^{SM(4)} was used to run the speed harmonization algorithm and provide speed guidance to vehicles based on traffic data (traffic data were simulated for this testing).¹



TSMO = transportation systems management and operations; ADS = automated driving systems; RSU = roadside unit; ITS = intelligent transportation systems.

Figure 1. Graphic. Diagram of CARMA Ecosystem.^(2,3,4,5,6)

The algorithms will be published in the report, which is in progress: A. Ghiasi, S. Ramyar, J. Smet, K. Garvis, E. Leslie, J. Ma., Y. Guo, T. Yang, and Y. Yuan. Project Report for CARMA Proof-of-Concept Integrated Highway Prototype 2 . Washington, DC: Federal Highway Administration.

EVALUATION OF THE CONCEPT

Limited integration testing occurred using the test facilities at Turner-Fairbank Highway Research Center in McLean, VA. Full-integration testing and subsequent test phases were completed at a test facility in Auburndale, FL. The facility has a 2.25-mi oval track that is compatible with testing the freeway applications used by the CDA integrated highway prototype (figure 2).



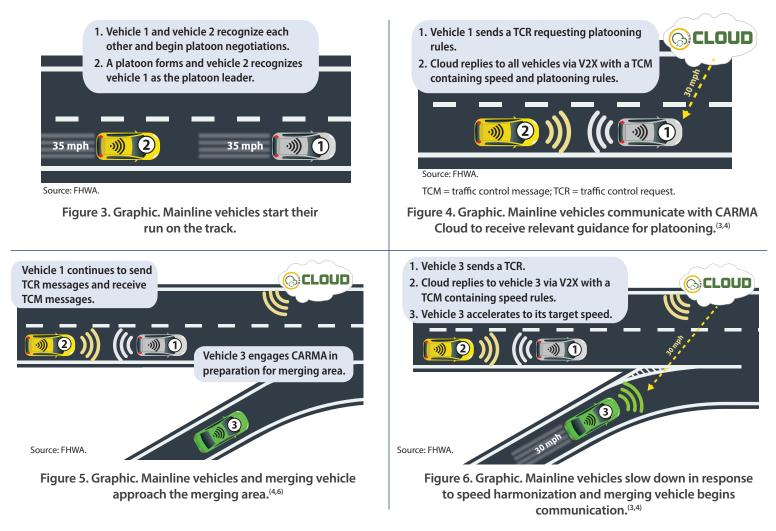
Original map: © 2022 Google® Earth™, modified by FHWA to show labels and colored lines. **Figure 2. Photo. Aerial view of the test track.**⁽⁷⁾


STANDARDS

This technology uses the following standards established by SAE International:

- SAE J3216_202107[™]: Taxonomy and Definitions for Terms Related to Cooperative Driving Automation for On-Road Motor Vehicles.⁽⁸⁾
- SAE J3016_202104[™]: Taxonomy and Definitions for Terms Related to Driving Automation Systems for On-Road Motor Vehicles.⁽¹⁾
- SAE J2735_202007[™]: Vehicle-to-Everything Communications Message Set Dictionary.⁽⁹⁾

The core testing involved three vehicles carrying out a single scenario that combined the three applications. The steps were carried out to test the scenario shown in figure 3 through figure 10.





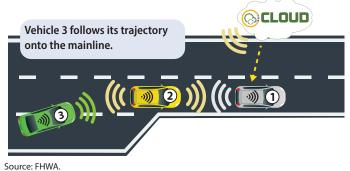


Figure 8. Graphic. Mainline vehicles communicate with CARMA Cloud and begin platooning under received guidance.⁽⁴⁾



Source: FHWA.

MOM = mobility operations message.

Figure 9. Graphic. Merging vehicle has joined the platoon, and the platoon travels together through the remaining speed harmonization zone using MOMs to communicate.

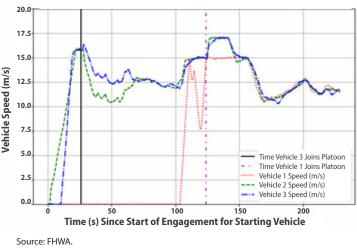
RESULTS AND LESSONS LEARNED

The validation testing done conducted by the U.S. Department of Transportation's Volpe National Transportation Systems Center showed that the vehicles could execute front-join (figure 11), rear-join (figure 12), and speed harmonization operations (figure 13) on a closed test track. The plotted results in figure 11 through figure 13 show a subset of data for the front-join, rear-join, and speed harmonization operations, respectively, demonstrating the consistency of speed through the operation's execution. From the validation testing, the team identified potential areas of improvement, such as improved lane-keep abilities and advanced sensing capability integration, to enable object detection and avoidance functions.

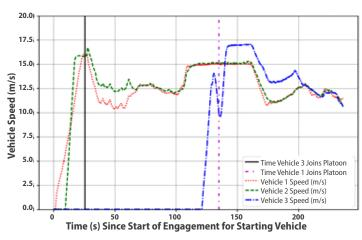


Source: FHWA

Figure 10. Graphic. All three vehicles exit speed harmonization as noted by a TCM previously received from CARMA Cloud,⁽⁴⁾ and all three vehicles resume following the speed limit.







Source: FHWA.

Figure 12. Graph. Results of adjacent lane rear runs.

FUTURE POTENTIAL IMPROVEMENTS

- Simulation Continued simulation testing will allow for further refinement of potential standards for features in a wider range of scenarios.
- Increased number of vehicles Increasing the number of vehicles and testing partners can allow for further refinement of the technology and testing of more complicated scenarios outside of simulations.
- Cut-in merge The current testing focused on joining the platoon from the front and the rear. Further testing may study the opening of a gap for a joining vehicle to enter the platoon somewhere in the middle.
- SAE International. 2018. Taxonomy and Definitions for Terms Related to Driving Automation Systems for On-Road Motor Vehicles. SAE J3016_202104. Warrendale, PA: SAE International. <u>https://www.sae.org/standards/content/j3016_202104/</u>, last accessed May 30, 2023.
- FHWA. n.d. "carma-platform" (software and configuration files in GitHub repository). https://github.com/usdot-fhwa-stol/carma-platform, last accessed April 12, 2023.
- FHWA. 2023. "V2X-Hub" (software and configuration files in GitHub repository). <u>https://github.com/usdot-fhwa-OPS/V2X-Hub</u>, last accessed April 13, 2023.
- 4. FHWA. 2023. CARMA Cloud (software). Version 4.3.0.
- 5. FHWA. 2023. CARMA Messenger (software). Version 4.4.0.

TO LEARN MORE AND FOLLOW UPDATES:

CDA Program

https://www.fhwa-stol.org/



V2X GitHub

https://github.com/usdotfhwa-OPS/V2X-Hub

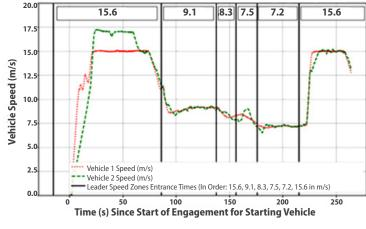


CARMA Platform https://github.com/usdot-fhwa stol/carma-platform



For more information, please contact the CDA Program at CDA@dot.gov

FHWA-HRT-24-024 HRSO-40/12-23(200)E



Source: FHWA.

Figure 13. Graph. Results of speed harmonization (high).

- Cellular communication The transportation safety band, which is the standard frequency band used to communicate between vehicles and infrastructure, is in high demand. Investigations can be conducted as to whether messages for this technology can potentially be delivered through other means, such as cellular, to prioritize and better manage the transportation safety band usage.
- Public road testing Testing the concept on public roads will identify how the technology behaves in a real-world environment. Improvements to the concept need to be made. Vehicle controls need to be improved so vehicles can reliably remain in their own lane at highway speeds. Sensing capabilities should also be integrated into the platform to enable object detection and avoidance functions.
- 6. USDOT. n.d. "CARMA" (webpage). <u>https://its.dot.gov/cda</u>, last accessed May 30, 2023.
- 7. Google[®]. 2016. Google[®] Earth[™] (software).
- SAE International. 2020. Taxonomy and Definitions for Terms Related to Cooperative Driving Automation for On-Road Motor Vehicles. SAE J3216_202107. Warrendale, PA: SAE International. <u>https://www.sae.org/standards/content/j3216_202107</u>/, last accessed July 16, 2021.
- 9. SAE International. 2020. V2X Communications Message Set Dictionary. SAE J2735_202007. Warrendale, PA: SAE International. <u>https://www.sae.org/standards/con-tent/j2735_202007</u>, last accessed June 21, 2022.

Recommended citation: Federal Highway Administration. Integrated Highway Prototype Using Cooperative Driving Automation (CDA) (Washington, DC: 2023) https://doi.org/10.21949/1521464