

1200 New Jersey Ave., SE Washington, D.C. 20590

In Reply Refer To: HSST-1/WZ-421

Mr. Bret R. Eckert Trinity Highway Products, LLC 3617 Cincinnati Ave., Rocklin, CA 95765

Dear Mr. Eckert:

This letter is in response to your July 28, 2020 request for the Federal Highway Administration (FHWA) to review a roadside safety device, hardware, or system for eligibility for reimbursement under the Federal-aid highway program. This FHWA letter of eligibility is assigned FHWA control number WZ-421 and is valid until a subsequent letter is issued by FHWA that expressly references this device.

Decision

The following device is eligible within the length-of-need, with details provided in the form which is attached as an integral part of this letter:

YODOCK 2001MB

Scope of this Letter

To be found eligible for Federal-aid funding, new roadside safety devices should meet the crash test and evaluation criteria contained in the American Association of State Highway and Transportation Officials' (AASHTO) Manual for Assessing Safety Hardware (MASH). However, the FHWA, the Department of Transportation, and the United States Government do not regulate the manufacture of roadside safety devices. Eligibility for reimbursement under the Federal-aid highway program does not establish approval, certification or endorsement of the device for any particular purpose or use.

This letter is not a determination by the FHWA, the Department of Transportation, or the United States Government that a vehicle crash involving the device will result in any particular outcome, nor is it a guarantee of the in-service performance of this device. Proper manufacturing, installation, and maintenance are required in order for this device to function as tested.

This finding of eligibility is limited to the crashworthiness of the system and does not cover other structural features, nor conformity with the Manual on Uniform Traffic Control Devices.

Eligibility for Reimbursement

Based solely on a review of crash test results and certifications submitted by the manufacturer, and the crash test laboratory, FHWA agrees that the device described herein meets the crash test and evaluation criteria of the AASHTO's MASH. Therefore, the device is eligible for reimbursement under the Federal-aid highway program if installed under the range of tested conditions.

Name of system: YODOCK 2001MB

Type of system: Work Zone Test Level: Test Level 2

Testing conducted by: Karco Engineering

Date of request: July 28, 2020

FHWA concurs with the recommendation of the accredited crash testing laboratory on the attached form.

Full Description of the Eligible Device

The device and supporting documentation, including reports of the crash tests or other testing done, videos of any crash testing, and/or drawings of the device, are described in the attached form.

Notice

This eligibility letter is issued for the subject device as tested. Modifications made to the device are not covered by this letter. Any modifications to this device should be submitted to the user (i.e., state DOT) as per their requirements.

You are expected to supply potential users with sufficient information on design, installation and maintenance requirements to ensure proper performance.

You are expected to certify to potential users that the hardware furnished has the same chemistry, mechanical properties, and geometry as that submitted for review, and that it will meet the test and evaluation criteria of AASHTO's MASH.

Issuance of this letter does not convey property rights of any sort or any exclusive privilege. This letter is based on the premise that information and reports submitted by you are accurate and correct. We reserve the right to modify or revoke this letter if: (1) there are any inaccuracies in the information submitted in support of your request for this letter, (2) the qualification testing was flawed, (3) in-service performance or other information reveals safety problems, (4) the system is significantly different from the version that was crash tested, or (5) any other information indicates that the letter was issued in error or otherwise does not reflect full and complete information about the crashworthiness of the system.

Standard Provisions

- To prevent misunderstanding by others, this letter of eligibility designated as FHWA control number WZ-421 shall not be reproduced except in full. This letter and the test documentation upon which it is based are public information. All such letters and documentation may be reviewed upon request.
- This letter shall not be construed as authorization or consent by the FHWA to use, manufacture, or sell any patented system for which the applicant is not the patent holder.
- This FHWA eligibility letter is not an expression of any Agency view, position, or determination of validity, scope, or ownership of any intellectual property rights to a specific device or design. Further, this letter does not impute any distribution or licensing rights to the requester. This FHWA eligibility letter determination is made based solely on the crash-testing information submitted by the requester. The FHWA reserves the right to review and revoke an earlier eligibility determination after receipt of subsequent information related to crash testing.

Sincerely,

Michael S. Griffith Director, Office of Safety Technologies Office of Safety

Wichard & Tuffith

Enclosures

Request for Federal Aid Reimbursement Eligibility of Highway Safety Hardware

	Date of Request:	April 29, 2021	€ New	Resubmission	
	Name:	Bret R. Eckert, P.E.	ret R. Eckert, P.E.		
Company: Trinity Highway Products, LLC Address: 3617 Cincinnati Ave., Rocklin, CA 95765 Country: USA To: Michael S. Griffith, Director FHWA, Office of Safety Technologies					
		3617 Cincinnati Ave., Rocklin, CA 957	65		
		USA			
		Michael S. Griffith, Director FHWA, Office of Safety Technologies			

I request the following devices be considered eligible for reimbursement under the Federal-aid highway program.

Device & Testing Criterion - Enter from right to left starting with Test Level

1-1-1

System Type	Submission Type	Device Name / Variant	Testing Criterion	Test Level
'WZ': Crash Worthy Work Zone Traffic Control Devices	Physical Crash TestingEngineering Analysis	YODOCK 2001MB	AASHTO MASH	TL2

By submitting this request for review and evaluation by the Federal Highway Administration, I certify that the product(s) was (were) tested in conformity with the AASHTO Manual for Assessing Safety Hardware and that the evaluation results meet the appropriate evaluation criteria in the MASH.

Individual or Organization responsible for the product:

Contact Name:	Jonathan Pisanelli	Same as Submitter		
Company Name:	Trinity Highway Rentals	Same as Submitter		
Address:	900 Patterson Drive, Bloomsburg, PA 17815	Same as Submitter		
Country:	USA	Same as Submitter 🛛		
Enter below all disclosures of financial interests as required by the FHWA `Federal-Aid Reimbursement Eligibility Process for Safety Hardware Devices' document.				
The Yodock' 2001MB Longitudinal Channelizer (Yodock" 2001MB) system technology is the commercial				

The Yodock 2001MB Longitudinal Channelizer (Yodock 2001MB) system technology is the commercial embodiment of intellectual property that is protected by patents owned by Trinity Highway Products, LLC ("THP"). THP does not pay royalties for sales of the Yodock 2001MB. The Yodock 2001MB system was designed and developed by engineers and employees at Yodock Wall Co. The patent holders of record for the 2001MB are Leo J. Yodock III, Leo J. Yodock Jr. and Guy C. Yodock; all of whom were employed by Yodock Wall Co. The associated United States patent number D596,062 (Dated July 14, 2009), is assigned to Trinity Highway, LLC.

Applus IDIADA Karco Engineering, LLC (KARCO) conducted the certification tests of the Yodock 2001MB system. KARCO is an internationally accredited third party crash testing laboratory. Physical crash testing of the Yodock 2001MB system was performed in accordance with testing criteria, as set forth by the American Association of State Highway and Transportation Officials (AASHTO) in the Manual for Assessing Safety Hardware ("MASH") (2016). Other than fees paid to KARCO to conduct the tests and then analyze and report the test results, KARCO and THP do not share financial interests. The fees paid to KARCO were not dependent or contingent on the results of the tests.

PRODUCT DESCRIPTION

New Hardware or Significant Modification	Modification to Existing Hardware	-		
The Yodock® 2001MB Longitudinal Channelizer is a plastic, water-filled Longitudinal Channelizing Device (LCD) used for traffic and pedestrian channelization, road and street closures, or perimeter fencing for vertical construction. The Yodock® 2001MB is not designed as a positive barrier; rather, it is meant to provide a clear visual indication of the intended vehicle path through construction zones. When assembled as an LCD, the units are attached end-to-end using a plastic coupler and deployed with the water fill level at the bottom of the forklift ports.				
modules are manufactured fro white were the as-tested color approximately 85 lbs. empty a water. When assembled as an	The Yodock® 2001MB Longitudinal Channelizer modules are 6.0 ft. long by 18 in. wide by 32 in tall. The modules are manufactured from natural and orange colored high density polyethylene plastic. Orange and white were the as-tested colors, the product may be produced in other colors. The modules weigh approximately 85 lbs. empty and approximately 583 lbs. when filled to the bottom of the fork lift ports with water. When assembled as an LCD, the Yodock® 2001MB modules are attached end-to-end using a plastic coupler. The modules incorporate fork lift access ports for maneuverability and features for vertical stacking during transport and storage.			
	olaced on concrete, asphalt, or other smooth le dirt. Alternate Yodock® 2001MB modules withi ted with hazard lights.			
	CRASH TESTING			
all of the critical and relevant cr	er affiliated with the testing laboratory, agrees rash tests for this device listed above were cond rmined that no other crash tests are necessary t	ucted to meet the MASH test		
Engineer Name:	Steven Matsusaka			
Engineer Signature:	Engineer Signature: Steven Matsusaka DN: cn=Steven Matsusaka DN: cn=Steven Matsusaka, email=steven.matsusaka@idiada.com, c=USDate: 7021, 04.28 17.4652, 07.00'			
Address:	9270 Holly Road, Adelanto, CA 92301	Same as Submitter		
Country:	USA	Same as Submitter		
A l	- 1 · · · · · · · · · · · · · · · · · ·			

A brief description of each crash test and its result:

		rage 5 or 5
Required Test	Narrative	Evaluation
Number	Description	Results
2-90 (1100C)	Applus IDIADA KARCO Test No. P40090-01. Test Date March 5, 2020. Crash Test Report No. TR-P40090-01-NC for MASH 2016 Test 2-90 Crash Test ofTrinity Highway Products TL-2 Yodock® 2001MB Longitudinal Channelizer. The system was impacted by a 2014 Kia Rio 4-door sedan. The test vehicle impacted the Trinity Highway Products Yodoc k® 2001MB Longitudinal Channelizer at a velocity of 45.79 mph (73.69 km/h) and an impact angle of 15.6°. The vehicle penetrated the system in a controlled fashion with a maximum Occupant Impact Velocity (OIV) of 18.4 ft/s (5.6 m/s) and a maximum ridedown acceleration of -5.1 g. The modules were damaged from module 8 through 12. The entire length of modules were shifted from their pre-test position. The test vehicle sustained deformation to its front and driver side. The driver side quarter panel was deformed and pushed rearward. The bumper fascia was deformed. The occupant compartment was not penetrated and the deformation limits were not exceeded. The Trinity Highway Products Yodoc k® 2001MB Longitudinal Channelizer met all of	PASS
	the requirements of MASH 2016 Test 2-90.	

Required Test	Narrative	Evaluation
Number	Description	Results
2-91 (2270P)	Applus IDIADA KARCO Test No. P40091-01. Test Date March 19, 2020. Crash Test Report No. TR-P40091-01-NC for MASH 2016 Test 2-91 Crash Test of Trinity Highway Products TL-2 Yodock 2001MB Longitudinal Channelizer. The system was impacted by a 2014 Ram 1500 4-door pick-up truck. The test vehicle impacted the Trinity Highway Products Yodock 2001MB Longitudinal Channelizer at a velocity of 43.95 mph (70.73 km/h) and an impact angle of 25.4°. The vehicle penetrated the system in a controlled fashion with a maximum Occupant Impact Velocity (OIV) of 14.8 ft/s (4.5 m/s) and a maximum ridedown acceleration of -14.1 g The modules were damaged from module 9 through 12. The entire length of modules were shifted from their pre-test position. The test vehicle sustained deformation to its front and driver side. Both quarter panels were deformed and pushed rearward. The bumper fascia was deformed. The occupant compartment was not penetrated and the deformation limits were not exceeded. The Trinity Highway Products Yodock 2001MB Longitudinal Channelizer met all of the requirements of MASH 2016 Test 2-91	PASS

Full Scale Crash Testing was done in compliance with MASH by the following accredited crash test laboratory (cite the laboratory's accreditation status as noted in the crash test reports.):

Laboratory Name:	KARCO Engineering, INC	
Laboratory Signature:	Steven Matsusaka Digitally signed by Steven Matsusaka Disc.—Steven Matsusaka, email—steven.matsusaka, email	
Address:	9270 Holly Road, Adelanto, CA 92301	Same as Submitter
Country:	USA	Same as Submitter 🗵
Accreditation Certificate Number and Dates of current Accreditation period: International Accreditation Services (IAS) ISO 17025 Accreditation Certificate #TL-371 Expires July 1, 2022		

Submitter Signature*: Bret Eckert, P.E. Digitally a greed by Brite Eckert P.E. DN: on Beet Eckert P.E. out. Trinty High Brite Eckert P.E. out. Trinty High Brite Eckertation net caUS Date: 2021 04:129 86.04 00: 07:00

ATTACHMENTS

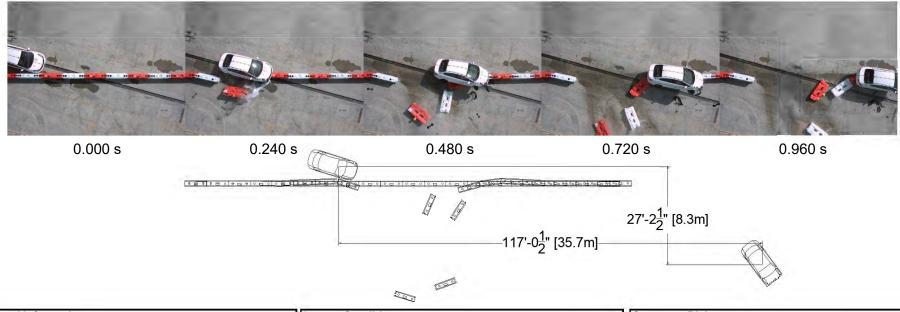
Attach to this form:

- 1) Additional disclosures of related financial interest as indicated above.
- 2) A copy of the full test report, video, and a Test Data Summary Sheet for each test conducted in support of this request.
- 3) A drawing or drawings of the device(s) that conform to the Task Force-13 Drawing Specifications [Hardware Guide Drawing Standards]. For proprietary products, a single isometric line drawing is usually acceptable to illustrate the product, with detailed specifications, intended use, and contact information provided on the reverse. Additional drawings (not in TF-13 format) showing details that are relevant to understanding the dimensions and performance of the device should also be submitted to facilitate our review.

FHWA Official Business Only:

Eligi	bility Letter	
Number Date		Key Words

MASH Test 2-90 Summary




General Information	Щ
Test AgencyApplus IDIADA KARCO	Ш
Test NoP40090-01	Ш
Test Designation2-90	Ш
Test Date03/05/20	
Test Article	
Name / ModelYodock 2001MB	Hi
TypeLongitudinal Channelizer	Ш
Installation Length 120.0 ft. (36.6 m)	Ш
Module Length6.0 ft. (1.8 m)	Ш
Road SurfaceSmooth, clean concrete and soil	
Test Vehicle	
Type / Designation1100C	Ш
Year, Make, and Model 2014 Kia Rio	Ш
Curb Mass2,583.8 lbs (1,172.0 kg)	Ш
Test Inertial Mass2,447.1 lbs (1,110.0 kg)	Ш
Gross Static Mass2,621.3 lbs (1,189.0 kg)	[

Figure	2	Summary	of	Test	2-90

Impact Conditions	
Impact Velocity	45.79 mph (73.69 km/h)
Impact Angle	15.6°
Location / Orientation	0.9 ft. (0.3 m) upstream from
	splice
Kinetic Energy	171.5 kip-ft (232.5 kJ)
Exit Conditions	
Exit Velocity	N/A
Exit Angle	N/A
Final Vehicle Position	117.0 ft. (35.7 m) downstream
	27.2 ft. (8.3 m) right
Vehicle Snagging	None
Vehicle Pocketing	None
Vehicle Stability	
Maximum Roll Angle	48.3 °
Maximum Pitch Angle	16.3 °
Maximum Yaw Angle	34.2 °

П	Occupant Risk
П	Longitudinal OIV18.4 ft/s (5.6 m/s)
П	Lateral OIV6.2 ft/s (1.9 m/s)
П	Longitudinal RA5.1 g
П	Lateral RA5.1 g
П	THIV19.7 ft/s (6.0 m/s)
П	PHD5.2 g
П	ASI0.42
П	
П	Test Article Deflections
П	StaticN/A
ı	DynamicN/A
ı	Working WidthN/A
ı	Debris Field (lateral)33.6 ft. (10.2 m)
ı	Debris Field (longitudinal)27.2 ft. (8.3 m)
П	Vehicle Damage
ı	Vehicle Damage Scale 01-FR-2
П	CDC01FREW1
-	Maximum Intrusion0.1 in. (3 mm) at floor pan
10	

MASH Test 2-91 Summary



General Information	
Test Agency	Applus IDIADA KARCO
Test No	* *
Test Designation	.2-91
Test Date	03/19/20
Test Article	
Name / Model	Yodock 2001MB
Туре	Longitudinal Barrier
Installation Length	120.0 ft. (36.6 m)
Module Length	6.0 ft. (1.8 m)
Road Surface	Smooth, clean concrete and soil
Test Vehicle	
Type / Designation	2270P
Year, Make, and Model	2014 RAM 1500
Curb Mass	4,865.5 lbs (2,207.0 kg)
Test Inertial Mass	5,012.1 lbs (2,273.5 kg)
Gross Static Mass	5,012.1 lbs (2,273.5 kg)

Figure	2	Summary	of	Test	2-91

Impact Conditions	7
Impact Velocity	
Impact Angle	25.4°
Location / Orientation	2.1 ft upstream from splice
Kinetic Energy	323.6 kip-ft (438.8 kJ)
Exit Conditions	
Exit Velocity	N/A
Exit Angle	N/A°
Final Vehicle Position	80.0 ft. (24.4 m) downstream
	36.0 ft. (11.0 m) right
Exit Box Criteria Met	N/A
Vehicle Snagging	None
Vehicle Pocketing	
Vehicle Stability	Satisfactory
Maximum Roll Angle	
Maximum Pitch Angle	12.3 °
Maximum Yaw Angle	

13

Occupant Risk	
Longitudinal OIV	. 14.8 ft/s (4.5 m/s)
Lateral OIV	.0.0 ft/s (0.0 m/s)
Longitudinal RA	14.1 g
Lateral RA	.6.8 g
THIV	14.8 ft/s (4.5 m/s)
PHD	. 15.6 g
ASI	
Test Article Deflections	
Static	. N/A
Dynamic	. N/A
Working Width	
Debris Field (longitudinal)	
Debris Field (lateral)	· 64.6 ft. (19.7 m)
Vehicle Damage	
Vehicle Damage Scale	. 01-FR-2
CDC	.01FREW1
Maximum Intrusion	.0.3 in. (7 mm) at floor pan

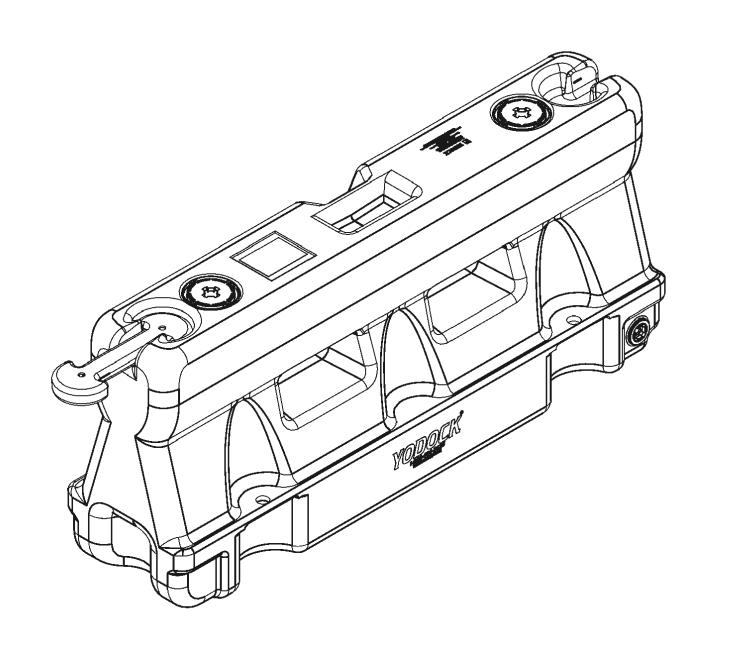


Table				
ASSEMBLY NO.	COLOR			
148002	ORANGE			
148003	NATURAL			

SEE PARTS LIST		D. Kohfeld	2/27/2012	TOLERANCES PER THP-SF-001, UNLESS OTHERWISE SPECIFIED.					
FINISH:		A. Cox	3/15/2012						
N/		UNLESS OTHERWISE NOTED, ALL DIMENSIONS ARE INTICHES. DIMENSIONS ACCORDING TO ASME Y14.5M AND THP-SE-003 UNLESS OTHERWISE SPECIFIED.		DO NOT SCALE DRAWING					
		Revision		ECO	Date	Rev	Ву	Chk.	
									_
EST UNFINISHED WT:	0 lbs								L.

YOD**YOLOOGKIBOORMIR**GE

148002

