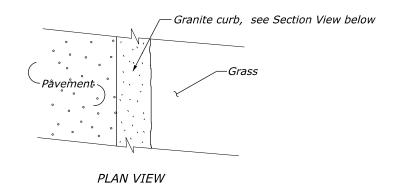
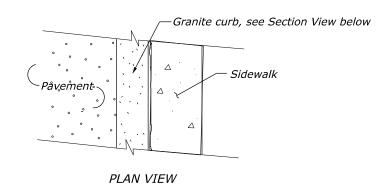
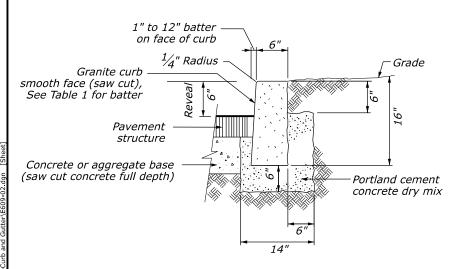
PROJECT	SHEET NUMBER

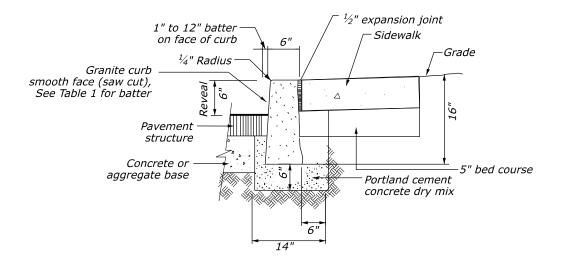
NOTE:

Place transverse expansion joints at intervals of not more than 60 feet for curbs and sidewalks.









Varies Varies 6"-8"

Linear tree space Granite curb

SECTION VIEW

STONE CURB TYPE 1, 16" DEPTH (GRANITE TYPE A OR B)
(WITHOUT SIDEWALK)

STONE CURB TYPE 1, 16" DEPTH (GRANITE TYPE A OR B)
(WITH SIDEWALK)

SECTION VIEW

STONE CURB TYPE 1, 16" DEPTH (GRANITE TYPE A OR B) (WITH SIDEWALK AND LINEAR TREE SPACE)

PLAN VIEW

TABLE 1

BATTER FOR GRANITE CURB		
TYPE	BATTER (H:V)	
Α	1:12	
В	3/4:10	

_		
	U.S. DEPARTMENT OF TRANSPORTATION, FHWA OFFICE OF FEDERAL LANDS HIGHWAY	EFLHD DETAIL E609-02
		SPECIFICATION FP-24. FP-14
	GRANITE CURBS	APPROVED FOR USE 05/2024

NO SCALE