Notes to the Designer

Updated October 2023

Wheelstop

General Information

- All graphics and text will be in the design and drawing models. Only use the sheet model for printing.

- Wheeltstop Options

There are four different options for wheelstops available for use. Concrete and timber are shown on this template drawing. Adjust the template drawing to fit the project.

Applicable SCRs

- None

Typical Pay Item Used

- 60915-#### Wheelstop, concrete/timber/recycled plastic/rubber [EACH]

Updates

- June 2021

- Updated for OpenRoads Designer

- October 2023

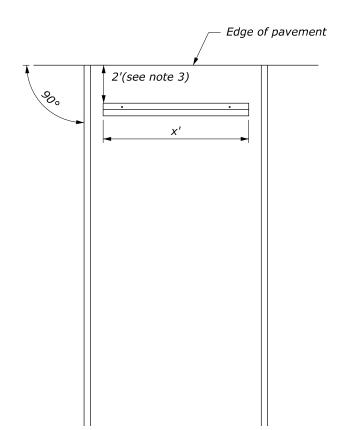
- Updated border; updated to international foot seed

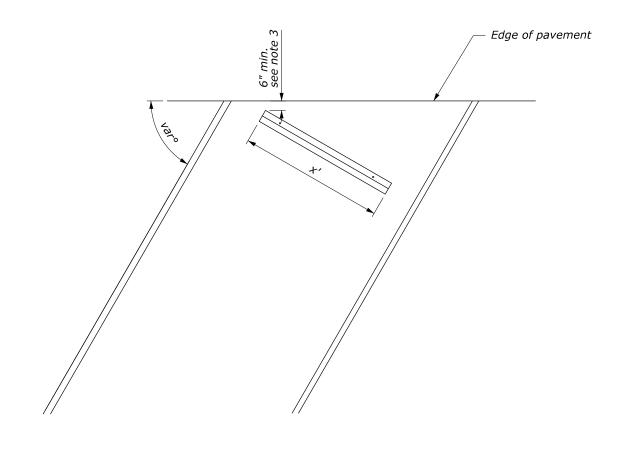
NOTE:
1. Center wheelstops l
2. Variations in wheels of the CO to meet n
3. Increase distance fo
WHE

	PROJECT	NUMBER
	PROJECT NUMBER PROJECT NAME	
		·
DTE:		
Center wheelstops between and	d perpendicular to stall lines	i.
/ariations in wheelstops will be of the CO to meet manufacture	allowed with the approval r's standards.	
Increase distance for walls and	other obstructions.	

SPECIAL 609-B

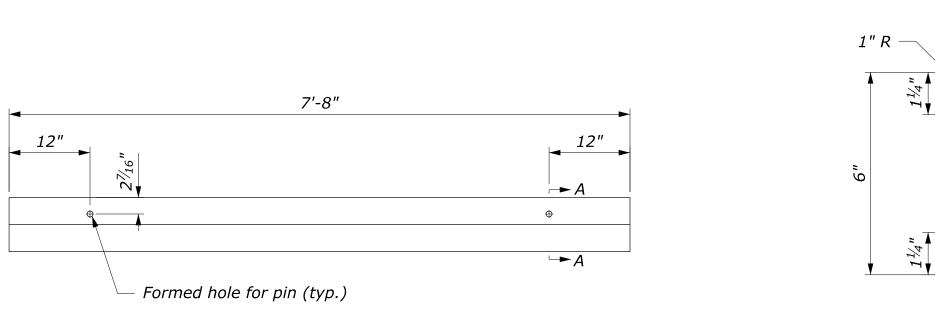
WHEELSTOP DETAILS





HEAD-ON PARKING WHEELSTOP PLACEMENT

ANGULAR PARKING WHEELSTOP PLACEMENT



CONCRETE WHEELSTOP

SECTION A-A

8"

7⁄8"

•

•

•

 \sim

2″

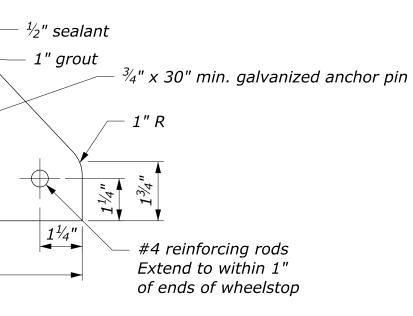
 \oplus

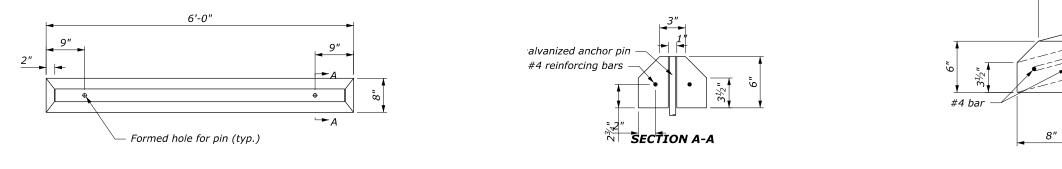
 \oplus

11/4"

1¼″ ◀ ►







CONCRETE WHEELSTOP

3/4" x 30" min. galvanized anchor pin –

_3"

